Pennsylvania Public School Employees' Retirement System



Public Market Emerging Investment Manager Program Overview

As of December 31, 2010

PSERS' Public Market Emerging Investment Manager Program Roster of Managers as of December 31, 2010

Absolute Return

Denali Advisors, LLC

• U.S. Multi Cap Equity

Hellman, Jordan Management Co., Inc.

U.S. Large Cap Equity

- EDMP, Inc.

• U.S. Small Cap Equity

- Conestoga Capital Advisors
- Opus Capital Management
- AH Lisanti Capital Growth,
 LLC

PSERS' Public Market Emerging Investment Manager Program Roster of Managers as of December 31, 2010

• U.S. Micro Cap Equity

Ativo Capital Management, LLC

• U.S. MLP Equity

Harvest Funds Advisors, LLC

• Emerging Markets Equity

Westwood Global Investments,
 LLC

Global Equity

- John Hsu Capital Group, Inc.
- Shah CapitalManagement, Inc.

PSERS' Public Market Emerging Investment Manager Program Roster of Managers as of December 31, 2010

• U.S. Core Fixed Income

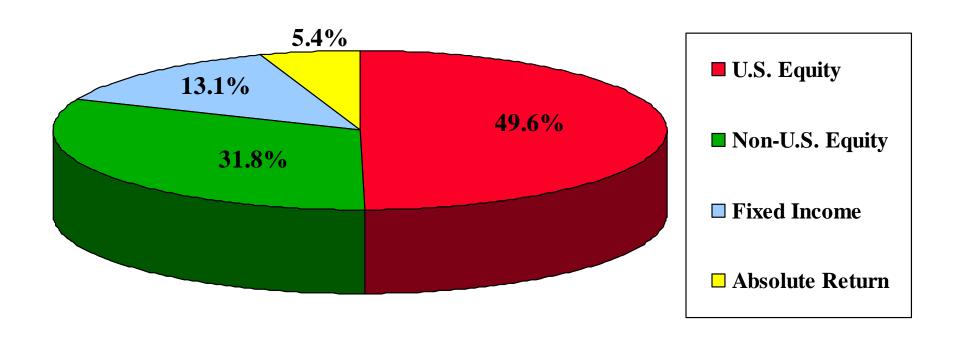
- Piedmont Investment Advisors
- Pugh CapitalManagement, Inc.

PSERS' Public Market Emerging Investment Manager Program Market Values as of December 31, 2010 (Unaudited)

Asset Class	Market Value* (in millions)	% of Total	
Equity			
Ū.S. Equity	\$ 352.9	49.6%	
Non-U.S. Equity	226.7	31.8%	
Fixed Income			
Fixed Income	93.5	13.2%	
Absolute Return			
Absolute Return	38.0	5.4%	
TOTAL PROGRAM	\$ 711.3	100.0%	

^{* -} includes Cash, Cash Equivalents, and net asset value accounting adjustments.

PSERS' Public Market Emerging Investment Manager Program
Asset Distribution as of December 31, 2010
(Unaudited)



PSERS' Public Market Emerging Investment Manager Program Ownership Composition as of December 31, 2010 (Unaudited)

\$ 711.3

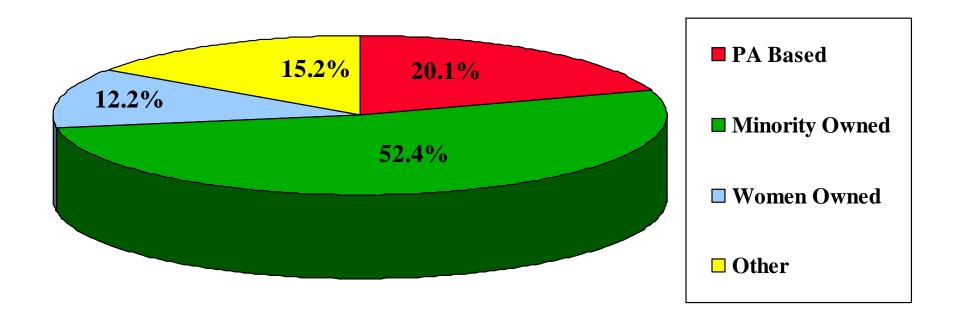
100.0%

Ownership Composition	Market Value* (in millions)	% of Total	
Pennsylvania Based	\$143.2	20.1%	
Women Owned	86.6	12.2%	
Minority Owned	372.7	52.4%	
Other	108.7	15.3%	

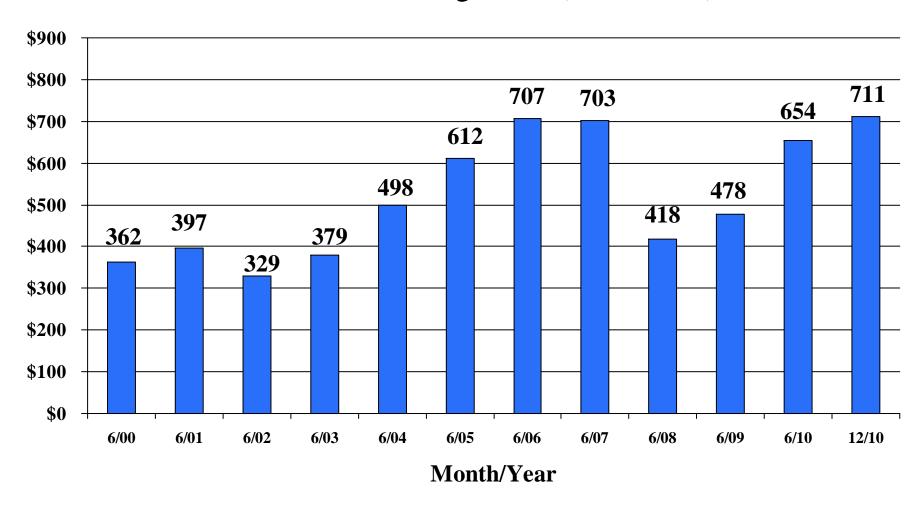
TOTAL PROGRAM

^{* -} includes Cash, Cash Equivalents, and net asset value accounting adjustments.

PSERS' Public Market Emerging Investment Manager Program Ownership Composition as of December 31, 2010 (Unaudited)



PSERS' Public Market Emerging Investment Manager Program
Assets Under Management (in millions)



PSERS' Public Market Emerging Investment Manager Program Annualized Performance (Net of Fees) As of December 31, 2010

Asset Class	<u>Quarter</u>	<u>Fiscal Year</u> to Date*	<u>1 Year</u>	3 Years	<u>5 Years</u>
U.S. Equity	12.36%	25.42%	20.11%	0.62%	3.08%
Non-U.S. Equity	7.22	24.06	19.47	6.08	15.62
Fixed Income	-1.06	0.90	1.26	-5.05	-0.96
Absolute Return	-6.00	-1.42	4.03	N/A	N/A
TOTAL PROGRAM	7.83	18.18	16.52	-0.31	3.70
CUSTOM INDEX	8.12%	17.82%	15.37%	-0.63%	3.24%